# LUTRONIC SPECTRA

It is "The Extended Platform"

A New Nd:YAG-based Multiplatform

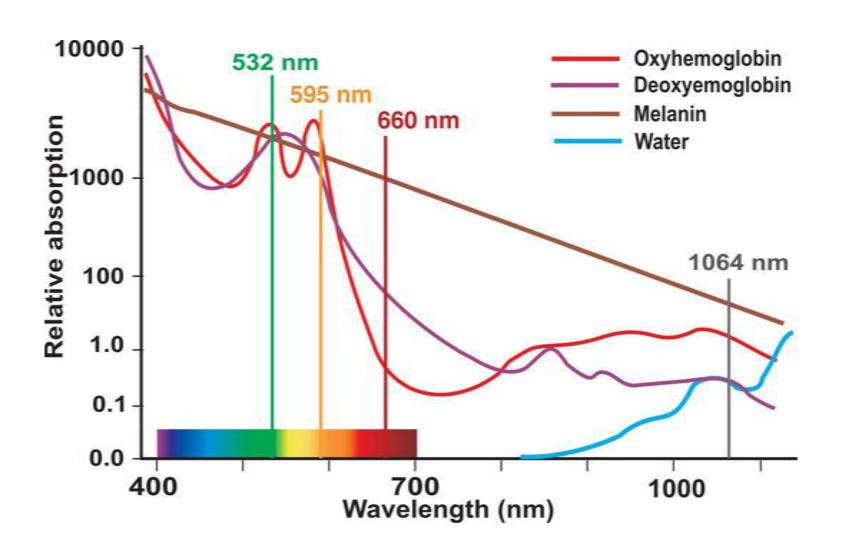
1st Febuary 2018



# LUTRONIC

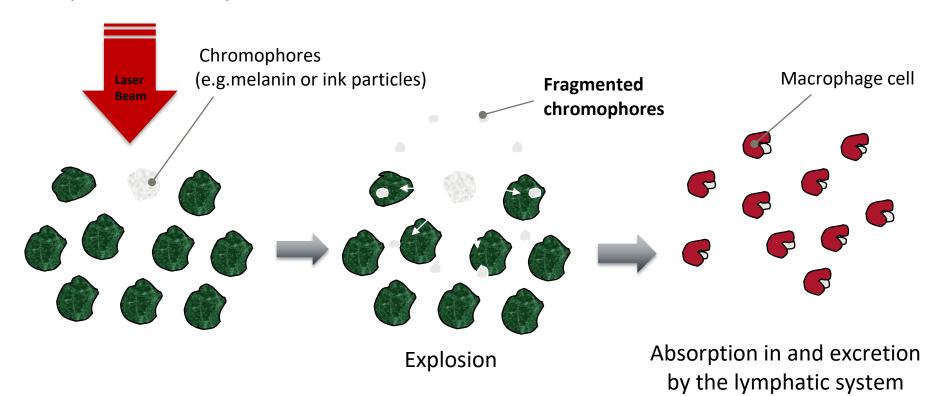
### LASER TISSUE INTERACTION

### LASER TISSUE ABSORPTION SPECTRUM



### **SELECTIVE PHOTOTHERMOLYSIS**

Q-Switched Nd:YAG Laser (SPECTRA *et al*)



Source: Department of Medical & Scientific Affairs, Lutronic Corporation

# LUTRONIC

**TECHNICAL INFORMATION** 

### **SPECTRA SYESTEM OVERVIEW**

SPECIFICATIONS		
Laser Medium	Nd:YAG Crystal	
Wavelength	1064 nm / 532 nm (Option: 595 nm , 660 nm , 585 nm, 650 nm)	
Operating Mode	Q-switched & SPECTRA Mode (Quasi-long Pulse)	
Beam Profile	Top Hat by OLT (Optimum Lattice Technology™)	
Pulse Energy 1064 mode (Q-switched mode) 1064 mode (Q-switched mode, Q-PTP) 532 mode (Q-switched mode)  SPECTRA mode (1064 nm) 585 mode (Q-switched mode) 595 mode (Q-switched mode) 650 mode (Q-switched mode) 660 mode (Q-switched mode)	Max. 1200 mJ Max. 1700 mJ Max. 400 mJ Max. 4500 mJ Max. 250 mJ Max. 250 mJ Max. 150 mJ Max. 150 mJ	
Energy Calibration	External, Auto-calibration & Self-restoration	
Pulse Width	5 - 10 ns (Q-switched Mode) / 300 us (SPECTRA Mode)	
Spot Size (Auto Sensing) 1064 nm 532 nm 585 nm 595 nm 650 nm 660 nm	2, 3, 4, 5, 6, 7, 8, 9, 10 mm 1.3, 1.8, 2.4, 3.3, 4.2, 5.2, 6.4, 7.2, 8.1 mm 2 mm 5 mm 2 mm 2, 3 mm	
Pulse Rate	Max. 10 (Hz)	
Memory	8 User Programmable Memory	
Optical Delivery	Articulated Arm	
Aiming Beam	Diode 655 nm (Red), Adjustable Brightness	
Cooling	Closed Circuit Water to Air	
Input Power	Single phase, AC 100-120 V or AC 220-230 V, (Fuse 125 V / 25 A or 250 V / 15 A), 50 / 60 Hz, Power consumption: 1.7 kVA	
Dimensions	295 mm (W) x 656 mm (L) x 1700 mm (H) or 11.6 in (W) x 25.8 in (L) x 66.93 in (H)	
Weight	88 kg or 194 lb	



[NOTE] 110 voltage mode has different max. Hz.

Energy Range	Max Hz
4,000 – 4,500 mJ	2 Hz
3,000 – 4,000 mJ	5 Hz
2,500 – 3,000 mJ	8 Hz
< 2,500 mJ	10 Hz

### **HANDPIECES**



• 2 - 10 mm Zoom Collimated Handpiece :532/1064nm, For removal of pigmented lesions.



 5 mm 595 nm Gold Toning Handpiece (for 2<sup>nd</sup> Generation Gold Toning indications)

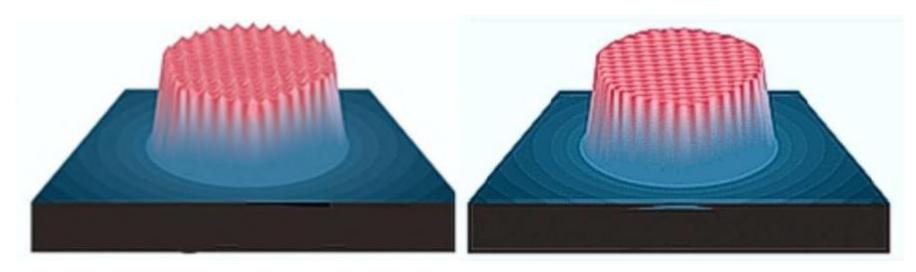
: Facial flushing, Inflammatory acne, Post-acne redness



 2 - 3 mm 660 nm RuVY Touch Handpiece (for freckles and epidermal pigmented lesions)

: Epidermal pigmented lesion

### **OPTIMUM LATTICE TECHNOLOGY**



- More even energy distribution
- Less spikes
- More safe and less painful treatment

# LUTRONIC

# TREATMENT TECHNIQUES



# **CLASSIC PIGMENT**

- Epidermal pigment
  - Locate at epidermis
  - Treat using 532nm
  - Freckles, Seborrheic keratosis, Café au lait, Solar lentigo



**Freckles** 



Seborrheic Keratosis



Café Au Lait

- Dermal pigment
  - Locate at dermis
  - Treat using 1064nm
  - Nevus of Ota, ABNOM, Hori's nevus, Melasma



Hori's Nevi



**Nevus of Ota** 



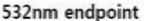
Melasma



### TREATMENT ENDPOINT

#### [Treatment Endpoint]







1064nm Endpoint (Tattoo)



Epidermal Lesions (532nm)

1064nm Endpoint (Nevus of Ota)

Mild whitening is observed immediately after the single shot. Decrease the fluence if severe whitening occurs.

Increase the fluence if mere red or no color changes. Never treat with repetitive shots on the same spots at any time.

Dermal Lesion & Tattoo (1064nm)

Frosting + Mild Pinpoint bleeding can occur immediately after the single treatment.

Increase the fluence slightly if no frosting occurs. Then proceed to another shot on the next area.

Decrease the fluence, if bleeding is too much.

### Freckles







Before Treatment

After 4 Sessions

Courtesy of BS Chandrashekar, India

### Freckles



Before Treatment



After Treatment

Courtesy of Anonymous Doctor, HAMILTON Aesthetic & Plastic surgery clinic, China

### Solar Lentingies



Before Treatment



After 2 Sessions

Courtesy of JS Kang, Korea

Congenital Nevi

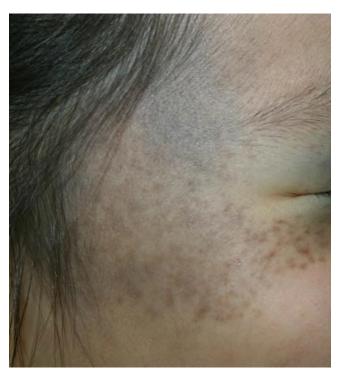


Before Treatment Courtesy of BS Chandrashekar, India



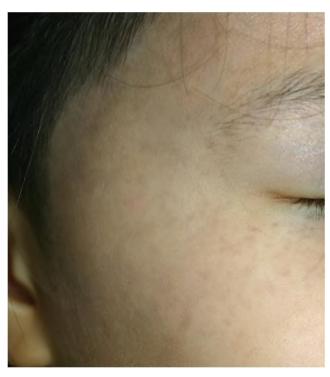
After 6 Sessions

#### Nevus of Ota



Before Treatment





After 10 Sessions

Courtesy of WS Kim, Korea

#### **Nevus of Ota**



Treatment





**After 8 Sessions** 

Courtesy of JS Kang, Korea

#### ABNOM



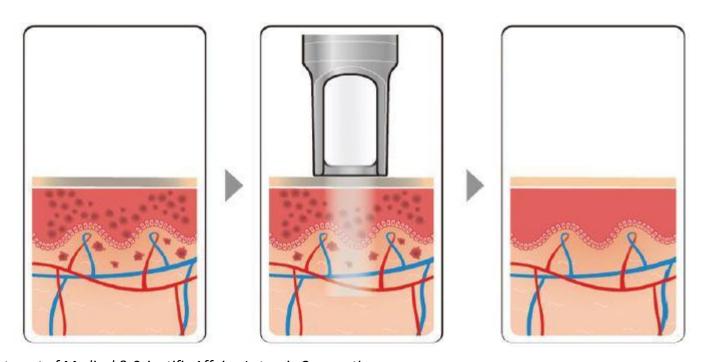
Before Treatment



After 2 Sessions

Courtesy of JS Kang, Korea

- Low fluence with Q-switched 1064nm Nd:YAG
- First choice to treat melasma
- Also working for PIH
- Safe treatment with interval of 1-2 weeks.



Source: Department of Medical & Scientific Affairs, Lutronic Corporation

# **DURING TREATMENT: ENDPOINT**

Laser toning





- End point: Mild erythema
- Use 2000~3000 shots.

### Melasma



Before Courtesy of J Kwok, Hong Kong



After 10 Sessions

### Melasma



Before Treatment Courtesy of IH Kim, Korea



After 7 Sessions

### Melasma



Before Courtesy of BS Chandrasherd, Maint



After 10 Sessions

PIH



After 8 Sessions

Courtesy of IH Kim, Korea

### PIH



Before
Treatment
Courtesy of Anonymous Doctor, HAMILTON Aesthetic & Plastic surgery clinic, China



After Treatment

### PIH



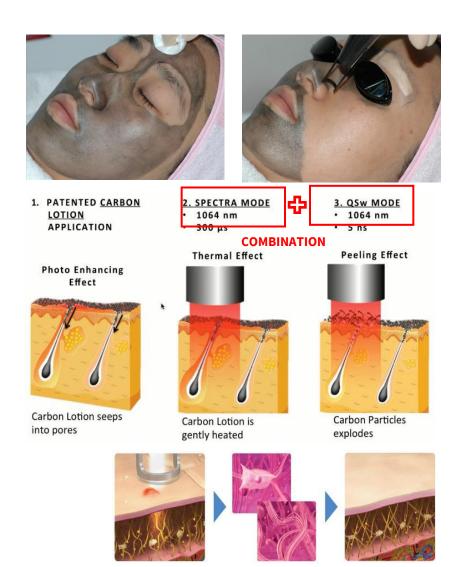
Before Treatment Courtesy of WS Kim, Korea



After 12 Sessions

# **HOLLYWOOD PEEL**

### **HOLLYWOOD LASER PEEL**



#### "With carbon lotion photoenhancer"

By using 2 different modes combination technique, known as "spectra peel", we can achieve the excellent result for acne and also skin rejuvenation.

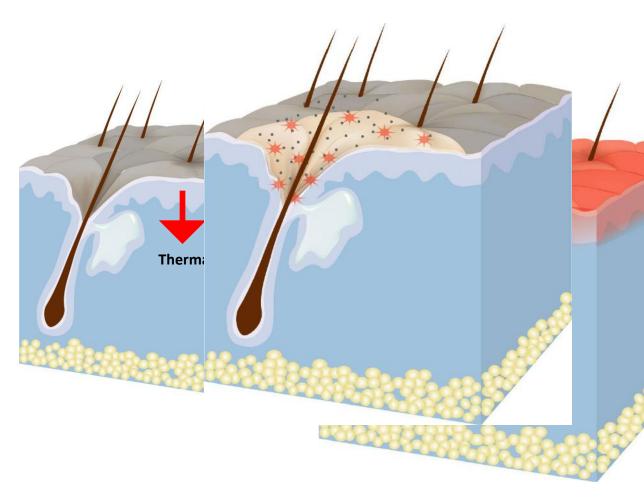
#### 1: SPECTRA MODE 300 μs pulse, 7-8 mm Ø, 1 pass, minimal overlap

- The patient is prepared with Carbon lotion for 15 min.
- 1<sup>st</sup>, 300 microsecond Spectra mode is used to gently heat the skin with 1 pass.
- It slightly damage the stratum corneum
- The heat is penetrated deep down through the skin
- Activating heat shock protein stimulating collagen remodeling and epidermal regeneration.

### 2: SOFT PEEL Q-switched mode, 7-8 mm Ø 3-4 passes, 30% overlap

- Next, we switch the setting to 5ns QS mode and do 3-4 passes
- High peak power energy is instantly absorbed by the carbon particle as a photo-enhancer.
- instantly blast off carbon particles apart,
- creating plasma spark, w/o any heat being transferred to the skin.
- remove upper layer of stratum corneum thru the kinetic energy
- send osmotic shockwave down into epidermis and dermis.
- "Thereby, helping to clear the blocked follicles and release the sebum, treating Acne"


# **HOLLYWOOD PEEL**




Source: Department of Medical & Scientific Affairs, Lutronic Corporation



### "HOLLYWOOD PEEL"





For theses reasons, the procedure called, "Hollywood Laser Peel" using Spectra mode "has become so popular in U.S." for celebs before going to Oscar. "very simple/ quick/ easy procedure, No downtime, immediate glowing of the skin right after the treatment"

"Celebrities get this treatment right before going to Red carpet."

### It's been published in many beauty-magazines and blogs & twits



Beauty procedure: Also known as laser resurfacing, a laser peel is a treatment to reduce facial wrinkles and skin irregularities, such as blemishes or acne scars



The technique directs short, concentrated pulsating beams of light at irregular skin, precisely removing skin layer by layer.

As with a majority of her daily activities, the businesswoman documented the procedure in step-by-step video footage posted to her Instagram.

Roxy has been open about undergoing various cosmetic procedures, including



Riley shares first picture















'Doing as they do in LA': Roxy Jacenko treats herself to a 'Hollywood' laser peel after being open about getting Botox and lip fillers

By DAILY MAIL AUSTRALIA REPORTER
PUBLISHED: 07:49 BST, 29 June 2017 | UPDATED: 07:56 BST, 29 June 2017





from a 12-month prison sentence on Friday.






And Roxy Jacenko, who has admitted to cosmetic procedures in the past, took a break from her schedule on Thursday to treat herself to a 'Hollywood laser peel'. The 37-year-old uploaded footage to her Instagram account as she underwent the treatment with dermatologist Dr. Natasha Cook in Darlinghurst.













BAZAAR Bride



Treatment: Roxy Jacenko, who has admitted to cosmetic procedures in the from her schedule on Thursday to treat herself to a 'Hollywood laser peel'

#### EXTREME BEAUTY ROAD TEST: THE HOLLYWOOD PEEL

Hello, Collagen. Where have you been?



The name: The Carbon Spectra Peel, better known as the Hollywood

The sell: "A no-downtime, painless procedure that immediately leaves your skin glowing, radiant and plumped up, with pores

The treatment: I went into the treatment presuming I would be marinating in a mix of fruit acids for a few minutes, because that's what a traditional peel is, no?

This carbon spectra peel is actually a laser treatment, so don't expect any uncomfortable itching. The Lutronic Spectra laser machine has a few functions-it's used for tattoo removal, treating melasma, and infusing the skin with a Hollywood glow, via the carbon spectra peel.















LOURING PROCESS



# "HOLLYWOOD PEEL"







# "HOLLYWOOD PEEL"



Photos Courtesy of Dr. Candace Spann, Las Vegas, NV USA

# **Moderate to Severe Pustular Acne (Spectra Peel)**



6 month F/U after 6 Tx

Courtesy May Lee MD, South Korea

# **Pustular Acne (Spectra Peel)**



Before



Courtesy May Lee MD, South Korea

# **Inflammatory Acne (Spectra Peel)**



Before After 2 sessions

Spectra peel 1.2J after 2 sessions one month apart

Courtesy of S. Shah, MD, India

# **Combination of Spectra Peel + Gold Toning**



# **Large pores (Spectra Peel)**



In addition to Acne, spectra peel is also very good for reducing the pore size. 2 weeks after single spectra peel with dramatic reduction in pore size and also skin rejuvenation

Courtesy May Lee MD, South Korea

# **TATTOO REMOVAL**

- Tattoos are ink particles located in the dermis or subdermal tissues that have been encapsulated as foreign bodies. In their stable state, they are too big to be removed by macrophages, the skin's natural scavenger cells, and so remain as colored artificial lesions.
- Using highly collimated light at various wavelengths, lasers can fracture and explode the ink particles into microscopic pieces that the macrophages can remove, harnessing the natural energy of light and the natural responses of the body to dispose of the fragmented ink particles.

# **PROTOCOL**

- 1. Use a topical anesthetic before treatment
- 2. Performing test shots is a must in tattoo removal treatments.
- 3. In particular, some brown or red tattoos (especially lip tattoos) may contain iron oxide ingredients and may turn black when irradiated. It is therefore strongly recommended that test shots be performed and that the progress be confirmed before starting a treatment.
- 4. Treat in a single pass, aiming for about 30% overlapping, at a 1-2 Hz pulse rate.

Immediately after

**Before Treatment** 

- If the tissue overlying the tattoo erupts immediately after laser irradiation rather than showing frosting as illustrated above, or if severe pinpoint bleeding occurs, lower the fluence.
- 6. Aggressive treatment can delay natural eyebrow growth, and as such, excessive irradiation must be avoided.



Before Treatment



After 4 Sessions

Courtesy of BS Chandrashekar, India



Before Treatment



After 4 Sessions

Courtesy of ML Werner, USA



Before Treatment Courtesy of JK Duplechain, USA



After 7 Sessions



Before Treatment



After 2 Sessions

Courtesy of JS Kang, Korea

## THE EXTENDED PLATFORM

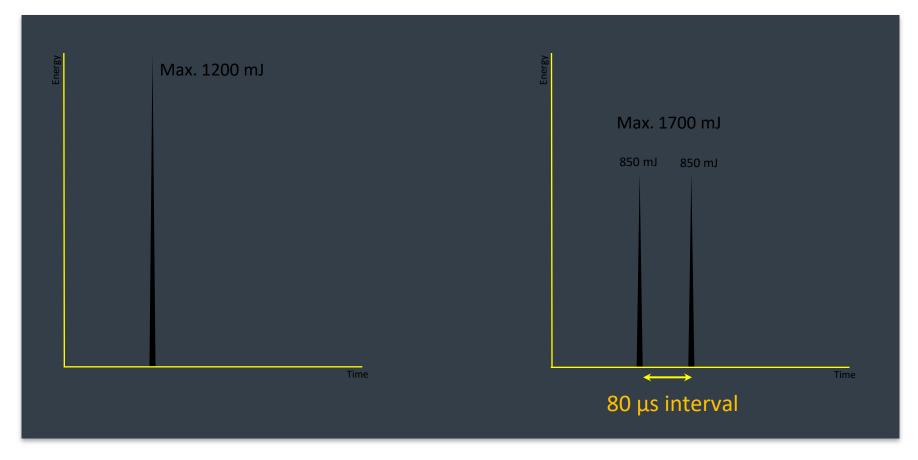
It is not just a QSNY, but "The Extended Platform"

ADDITIONAL...

Q-PTP Mode (QUICK PULSE-TO-PULSE)

#### **Single Pulse Mode**

#### **Q-PTP Mode**



Note) Q-PTP is only available in the 1064 nm, Q-switched Mode.

- Q-PTP stands for "Quick Pulse-to-Pulse". This technology is more advanced than the PTPs of current market competitors.
- $\bullet$  The Q-PTP interval of SPECTRA XT is 80  $\mu s.$

#### Lutronic

#### Patients with Melasma

Usual Patients

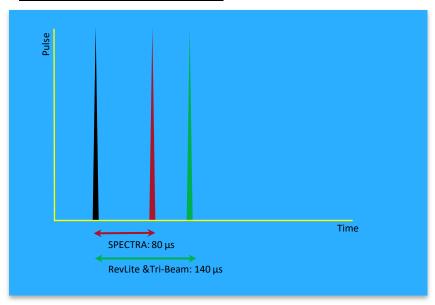
- Patients with thin and dry skin
- Pain-sensitive patients

1064 nm Nd:YAG Laser Toning (Single Pulse)

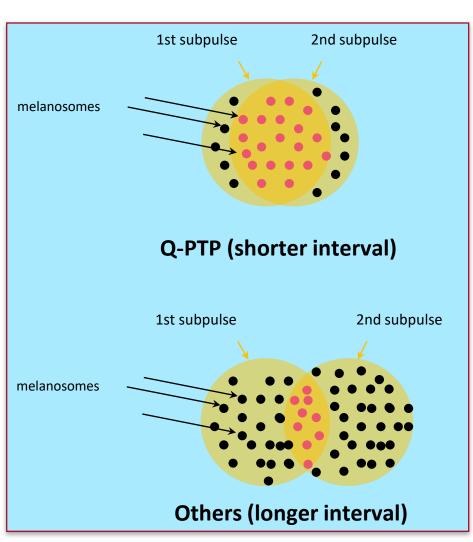
1064 nm Nd:YAG Laser Toning (Q-PTP)

	Single Pulse Mode	Q-PTP Mode
Pulse Delivery	Single pulse	Two consecutive pulses
Mechanism	Destroys chromophores by single powerful attack	Destroys chromophores with a double but more gentle attack
Max. Energy (per pulse)	1200 mJ	850 mJ
Max. Energy (Total)	1200 mJ	1700 mJ
Pain	Higher	Lower
Treatment	Gentle	Even more gentle
Illustration	Single Pulse Mode  Max. 1200 ml	Q-PTP Mode  Max.1700 mt  R00 at 80 ins  80 µs interval

#### **Q-PTP VS. OTHERS**



Additionally, the maximum energy of the SPECTRA XT Q-PTP is **1700 mJ**, 100 mJ higher than other competitors.



# LUTRONIC

# THE EXTENDED PLATFORM SEPECTRA XT SYSTEM OPERATIONS

## THE EXTENDED PLATFORM

It is not just a QSNY, but "The Extended Platform"

# **Existing QSNY**



**One-stop solution for erythema and acne** 

: 595 nm 2<sup>nd</sup> Generation "Gold Toning"



The safest freckle treatment better than 532 nm

: 660 nm "RuVY Touch"\*



Beyond the Laser Genesis technique: 1064 nm 4.5 J "Revital Treatment"

## THE EXTENDED PLATFORM

It is not just QSNY, but "The Extended Platform"

# **Existing QSNY**



1 • One-stop solution for erythema and acne

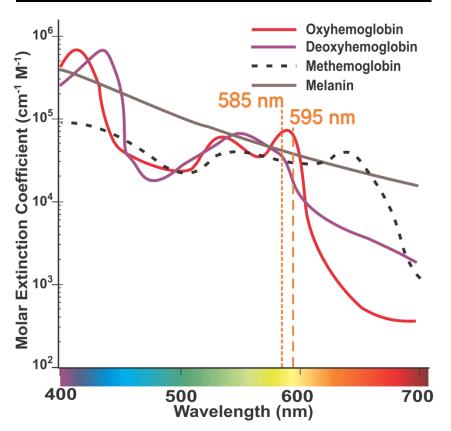
: 595 nm 2<sup>nd</sup> Generation "Gold Toning"





Beyond the Laser Genesis technique

#### 595 nm 2<sup>nd</sup> Generation "Gold Toning"



	Absorption
Melanin	585 nm > 595 nm
Oxy- and Deoxy- Hemoglobin	585 nm > 595 nm

- 595 nm has lower melanin absorption than 585 nm.
  - Slightly less epidermal damage
  - Slightly deeper penetration
- 595 nm has a lower oxy- and deoxy- hemoglobin absorption rate than 585 nm.
  - Slightly less purpura

#### **Summary**

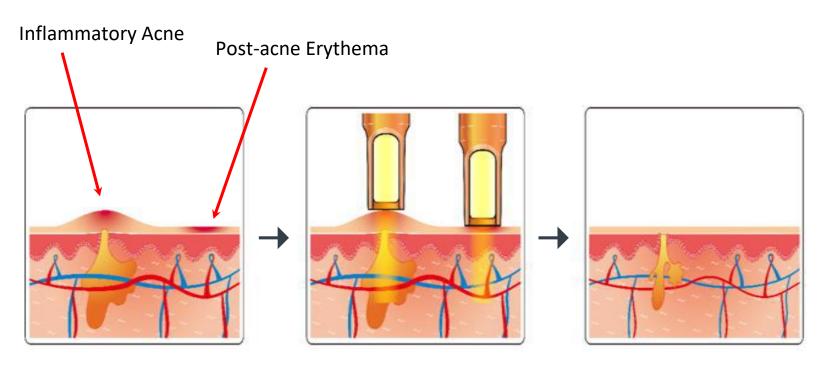
: 595 nm might be slightly safer than 585 nm with lesser chance to have potential side effects. However both wavelengths can still be clinically used because; 1) the suggested treatment parameters mostly require very low fluence settings, 2) mostly targeted micro-vasculature is located in papillary dermis (upper dermis).

LUTRONIC

#### **Suggested Indications**

- Post-acne erythema
- Inflammatory acne
- Facial flushing
- Rosacea (early stage erythematotelangiectatic)
- Melasma concomitant with abnormal dermal vascular activity (in combination treatment with Laser Toning)
- Erythema post-treatment with laser

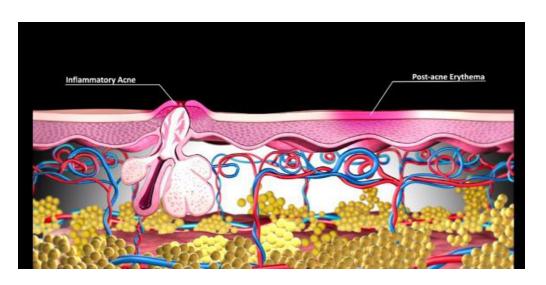
### LUTRONIC



Inflammatory acne is in the active phase, and post-acne erythema can persist for a certain period of time. Skin looks flushed.

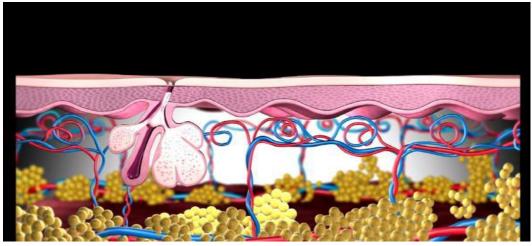
595 nm laser energy is delivered to the inflammatory acne and post-acne erythema area, and is absorbed by hemoglobin in the dilated microvasculature, eventually playing a significant role in controlling the microvasculature through photobiomodulatory activities.

The inflammatory acne subsides and the areas of post-acne erythema lighten back to the color of the surrounding normal skin.









#### **Acne and Post-acne Erythema**



Baseline



After 5<sup>th</sup> tx.

#### Post-acne Erythema\*



Before Treatment

After 1 Session

After 2 Sessions

2 Weeks after 3 Sessions



6 Weeks after 3 Session

2 Weeks after 4 Sessions

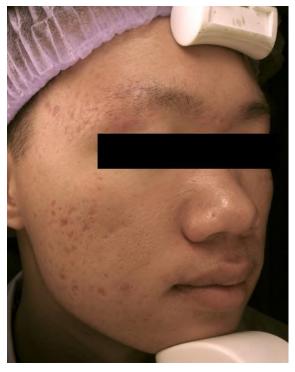
2 Weeks after 5 Sessions

Courtesy of Ratchathorn Panchaprateep, MD, Thailand

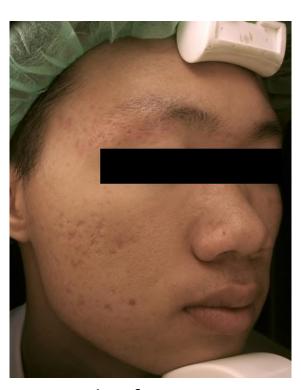
LUTRONIC

<sup>\*</sup>This case was treated with 585 nm.

#### **Post-acne Erythema\***



Before Treatment



6 Weeks after 3 Session



2 Weeks after 5 Session

Courtesy of Ratchathorn Panchaprateep, MD, Thailand

<sup>\*</sup>This case was treated with 585 nm.

#### Post-acne Erythema\*



\*This case was treated with 585 nm.

Treatment
Courtesy of Ratchathorn Panchaprateep, MD, Thailand



2 Weeks after 5 Session

#### **Acne and Post-acne Erythema\***



\*This case was treated with 585 nm. Baseline

Courtesy of J.H. Kim, MD, South Korea



2 week after 2<sup>nd</sup> tx.

(Superficial chemical peeling + Comedone extraction + Gold Toning)



#### **Acne and Post-acne Erythema\***





Baseline After

\*This case was treated with 585 nm.

Courtesy of S. Shah, MD, India

LUTRONIC

#### **Acne and Post-acne Erythema\***





Baseline

#### Parameter

Wavelength: 585 nm with Gold handpiece Spot size: 5 mm / Fluence: 0.28-0.36 J/cm<sup>2</sup>

1 week interval

\*This case was treated with 585 nm.

Courtesy of Nilgun Soysal, MD, Turkey

#### **Acne and Post-acne Erythema\***





Baseline

Davamatav

#### Parameter

Wavelength: 585 nm with Gold handpiece Spot size: 5 mm / Fluence: 0.30-0.38 J/cm<sup>2</sup>

1 week interval

\*This case was treated with 585 nm.

Courtesy of Nilgun Soysal, MD, Turkey

Lutronic

After

#### Acne and Post-acne Erythema\*





Baseline After

#### Parameter

Wavelength: 585 nm with Gold handpiece Spot size: 5 mm / Fluence: 0.30-0.38 J/cm<sup>2</sup> 1 week interval

Courtesy of Nilgun Soysal, MD, Turkey

LUTRONIC

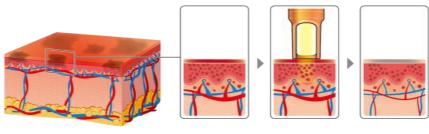
<sup>\*</sup>This case was treated with 585 nm.

### **ADDITIONAL INDICATIONS**

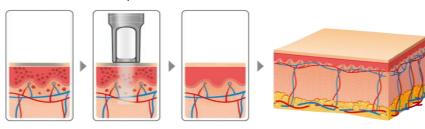
#### **Additional Suggested Indications**

Aside from Post-acne Erythema and Acne;

- Facial flushing
- Rosacea (early stage erythematotelangiectatic)
- Melasma concomitant with abnormal dermal vascular activity (in combination treatment with Laser Toning)
- Erythema post-treatment with laser



Low-fluence 595 nm Q-switched Nd:YAG treatment



Low-fluence 1064 nm Q-switched Nd:YAG treatment

[Example of Combination Treatment]

# THE EXTENDED PLATFORM

It is not just a QSNY, but "The Extended Platform"

# **Existing QSNY**

One-stop solution for erythema and acne : 595 nm 2<sup>nd</sup> Generation "Gold Toning"

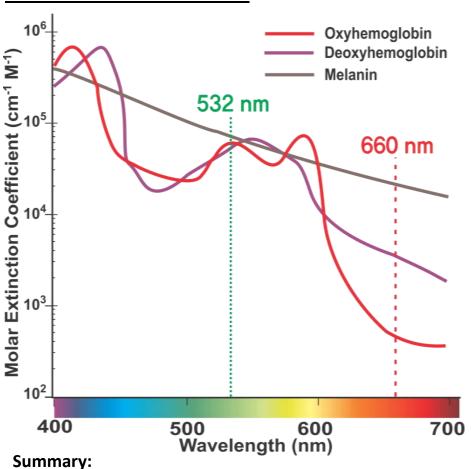
• The safest freckle treatment better than 532 nm : 660 nm "RuVY Touch"\*

Beyond the Laser Genesis technique : 1064 nm 45 J "Revital Treatment"

<sup>\*</sup> RuVY stands for "Ruby-like Versatile YAG."



### 660 nm "RuVY Touch"



	Absorption
Melanin	532 nm > 660 nm
Oxy- and Deoxy- Hemoglobin	532 nm > 660 nm

- 660 nm has lower melanin absorption than 532 nm, and is therefore much safer than 532 nm.
  - Less PIH
- 660 nm has lower oxy- and deoxyhemoglobin absorption than 532 nm, therefore less competition between melanin and hemoglobin and less chance to affect vessels.
  - Less inflammation, thus less PIH

660 nm is a safer wavelength than 532 nm for removal of epidermal pigmented lesions.

## **Suggested Indications**

- Freckles
- Other epidermal pigmented lesions

**3D ANIMATION** 





## **Freckles**





Baseline





1 Week after

### **Epidermal pigmented lesions**



Baseline



3 Weeks after Treatment

Courtesy of T. C. Huang, MD, Taiwan

LUTRONIC

## **Epidermal pigmented lesions**



Baseline



1 Month after Treatment

Courtesy of T. C. Huang, MD, Taiwan

	BEFORE	IMMEDIATE	POST 5 DAYS	POST 17 DAYS	POST 24 DAYS
532 nm					
660 nm					

Courtesy of Bettina Rümmelein, MD, Switzerland

**IMMEDIATE POST 5 DAYS** 532 nm 660 nm

### **Epidermal pigmented lesions**





Baseline 1st RuVY Touch

Courtesy of Bettina Rümmelein , MD, Switzerland

## **Epidermal pigmented lesions**



Baseline



1st RuVY Touch

Courtesy of Bettina Rümmelein ,MD, Switzerland

### **Epidermal pigmented lesions**







1<sup>st</sup> RuVY Touch

Courtesy of Bettina Rümmelein ,MD, Switzerland

## **STUDY PAPERS**

## Therapeutic Efficacy and Safety of Wavelength-Converted 660-nm Q-Switched Ruby-Like Versatile YAG Treatment on Various Skin Pigmentation Disorders

OA(Original Article) Med Leser Epub 2014 July 14 pISSN 2287-8300 - #ISSN 2288-0224



MEDICAL

Therapeutic Efficacy and Safety of Wavelength-Converted 660-nm Q-Switched Ruby-Like Versatile YAG Treatment on Various Skin Pigmentation Disorders

Bancheal Lea Goo! Jin-Son Keng<sup>1</sup> Sung Bin Cho<sup>2,3</sup>

<sup>1</sup>Clinique L Darmetology Bayeng Koree Kengakin Olinic, Secut, Koree
Department of Dermatology and Outaneous Biology Research Institute Youse University

Received July 7 2014 Accepted July 14, 2014

Suno Bio Cho Department of Dermatology and Cutaneou Stology Research Institute, Yones Universit College of Medicine, 50 Yorkei-ro, Seodar ou Sepul 120-752 Korea Tel: +82-2-2228-2080

Norean Society for Laser Medicine and Surgery

This is an open access article distributed under the terms of the Creatile Commons Attribution Non-Commercial License (http://creatilecommons.org/ Conses/by-no/5/0) which permits unrestricted non mercial use distribution, and reproduction in any

#### Background and Objectives

Using a handpiece equipped with solid dve. 532-nm Q-switched (QS) neodymium-doped yttrium aluminum garnet INd:YAGI laser energy can be converted to 660-nm laser energy for use in ruby-like versatile YAG (RuVY) laser treatment. The objective of this study is to evaluate the clinical. efficacy and safety of RuVY treatment using a QS Nd:YAG laser in treatment of various cutaneous pigmentation disorders in Asian patients,

#### Materials and Methods

We retrospectively analyzed outcomes in 20 Korean patients who underwent wavelength-converted 660-nm RuVY treatment using a QS Nd:YAG laser for treatment of a variety of pigmentation disorders. RuVY treatment was performed with the settings of 660-nm wavelength, a pulse energy of 2,6-3,0 J/cm<sup>2</sup>, a pulse duration of 5-10 nsec, and a 2-mm spot

Among the 20 subjects included in this study, the mean number of RuVY treatments performed was 1,3 ± 0,5, the mean global aesthetic improvement scale IGAISI score was  $2.1 \pm 1.1$ , and the patients' mean degree of satisfaction was  $2.0 \pm 1.0$ . Sixteen 180961 patients also received QS low-fluenced 1,064-nm Nd:YAG laser treatment while undergoing RuVY treatment, with or without a long-pulsed 755-nm elexandrite laser. They were treated with a mean of  $6.9\pm2.5$  sessions of QS low-fluenced 1,064-nm Nd:YAG laser treatment for a mean GAIS score of 1,9 ± 1,1, Fight patients were treated with long-pulsed 755-pm elevandrite laser. treatment over a mean number of 1,1 ± 0,4 sessions, showing a mean GAIS score of 18 ± 15

#### Conclusion

Our data suggest that RuVY treatment utilizing wavelength-converted 660-nm laser energy is effective in treatment of various epidermal piamentation lesions

Nd:YAG laser: Q-switched: Ruby laser: 660-nm: Lentigines: Freckle

#### Results

Among the 20 subjects included in this study, the mean number of RuW treatments performed was  $1.3 \pm 0.5$ , the mean global aesthetic improvement scale (GAIS) score was 2.1 ± 1.1, and the patients' mean degree of satisfaction was 2.0 ± 1.0. Sixteen (80%) patients also received QS low-fluenced 1,064-nm Nd:YAG laser treatment while undergoing RuVY treatment, with or without a long-pulsed 755-nm alexandrite laser. They were treated with a mean of 6.9 ± 2.5 sessions of QS low-fluenced 1.064-nm Nd:YAG laser treatment for a mean GAIS score of 1.9 ± 1.1. Eight patients were treated with long-pulsed 755-nm alexandrite laser treatment over a mean number of 1.1 ± 0.4 sessions, showing a mean GAIS score of 18 + 15

#### Conclusion

Our data suggest that RuVY treatment utilizing wavelength-converted 660-nm laser energy is effective in treatment of various epidermal pigmentation lesions.

Medical Lasers; Engineering, Basic Research, and Clinical Application |

Source: Journal Korean Society for Laser Medicine and Surgery, 2014 July

## THE EXTENDED PLATFORM

It is not just a QSNY, but "The Extended Platform"

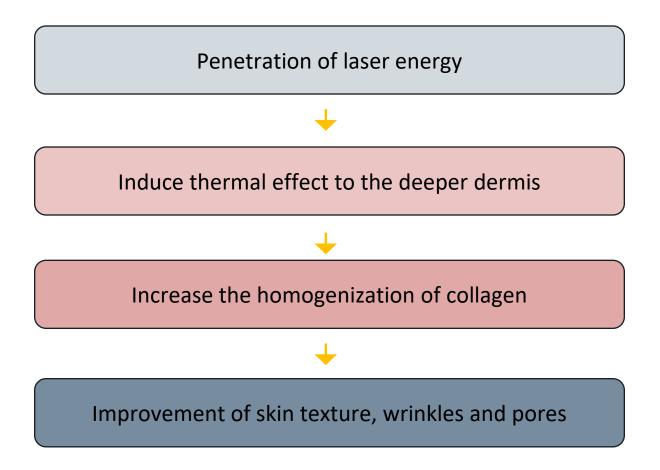
# **Existing QSNY**

One-stop solution for erythema and acne : 595 nm 2<sup>nd</sup> Generation "Gold Toning"

2 • The safest freckle treatment better than 532 nm : 660 nm "RuVY Touch"

Beyond the Laser Genesis technique : 1064 nm 45 J "Revital Treatment"

### 1064 nm 45 J "Revital Treatment"



#### **Summary**

: High powered quasi-long pulsed 1064 nm is an effective wavelength to promote good collagen remodeling effect.

LUTRONIC

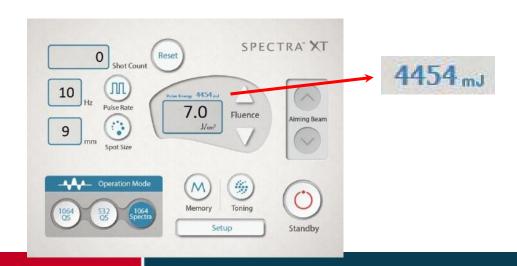
## **Suggested Indications**

- Skin rejuvenation
- Seborrhea with enlarged facial pores
- Inflammatory acne lesions with seborrhea

### "Revital Treatment" vs. "Genesis

Taskaisus"						
	SPECTRA XT	E**** G*****				
Wavelength	1064 nm					
Pulse Duration	0.3 ms (300 μs)					
Max. Fluence	8.8 J/cm <sup>2</sup> @ 8 mm	7 J/cm <sup>2</sup> @ 8 mm				
Max. Pulse Energy	4,500 mJ	3,500 mJ				
Max. Repetition Rate	10 Hz	10 Hz				
Max. Spot Size	10 mm	8 mm				

- Higher Fluence & Pulse Energy
- : Better thermal effect
- Bigger Spot Size
- : Deeper Penetration to deep dermis



## **STUDY PAPERS**

A Pilot Split-face Comparison of Revital Treatment versus Laser Genesis Using Quasi Long-Pulsed 1,064-nm Nd:YAG Lasers in a Patient with Enlarged Facial Pores

### **Summary**

- Study Subject: 39-y/o Korean female with enlarged facial pores and seborrhea
- Study Device: Lutronic SPECTRA XT
- Split-face Study
- Parameters:
  - 1) Left-side of face
    - : 5 sessions w/2 wk interval
    - : 1064 nm, 300 μs, 16 J/cm<sup>2</sup>, 5 mm, 10 Hz, 1,200 shots (Revital Treatment)
  - 2) Right-side of face
    - : 5 sessions w/2 wk interval
    - : 1064 nm, 300 μs, 16 J/cm<sup>2</sup>, 5 mm, 9 Hz, 1,200 shots (Laser Genesis)

Source: Lutronic White Paper

## LUTRONIC

## **STUDY PAPERS**

A Pilot Split-face Comparison of Revital Treatment versus Laser Genesis Using Quasi Long-Pulsed 1,064-nm Nd:YAG Lasers in a Patient with Enlarged Facial Pores

### **Summary**

Result

One month after final treatment;

- 1) Keratin plugs in the patient's facial pores were removed.
- 2) Symptoms of seborrhea had improved on both sides of the face.
- 3) Enlarged pores were reduced.
- 4) No remarkable major side effects on either side of the face.
- Conclusion

We suggest that Revital Treatment can be effectively used for the treatment of enlarged pores.

Source: Lutronic White Paper

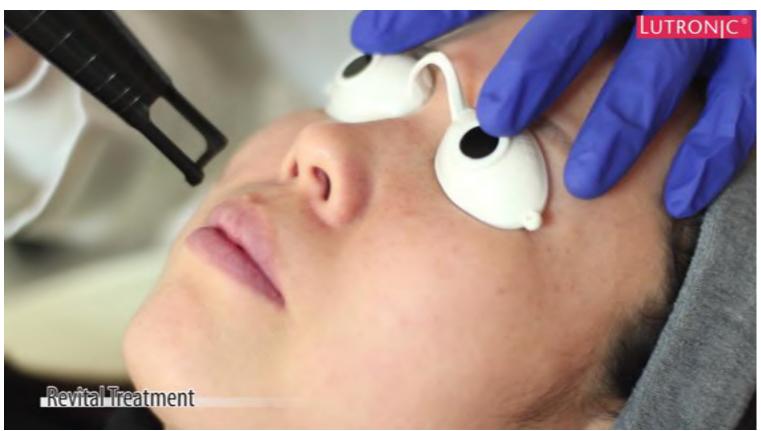


**3D ANIMATION** 





## **TREATMENT VIDEO**





## **SUMMARY**

### **SPECTRA™ XT - "The Extended Platform"**

Beyond the Laser Genesis technique : 1064 nm "45 J Revital Treatment"

One-stop solution for erythema and acne : 595 nm "2<sup>nd</sup> Generation Gold Toning"

• The safest freckle treatment better than 532 nm

: 660 nm "RuVY Touch"



- Melasma
- Tattoo (including multicolored)
- Pigments

- Melasma
   (esp. for dry skin and pain control)
- Acne
   (esp. for seborrhea)
- Pores
- Skin rejuvenation
- Post-acne Erythema
- Acne
   (esp. for vascular factor)
- Melasma (esp. for vascular factor)
- Facial Flushing

- Epidermal pigmented lesions
- Alternative to Qswitched Ruby laser

1064 QS 532 QS 585 QS 650 QS

Q-PTP

1064 SPECTRA 4,500 mJ 2<sup>nd</sup>
Generation
Gold Toning
Handpiece

RuVY Touch Handpiece

**SPECTRA™ XT** 

The Extended Platform

• Fractional Handpiece is also available.

# **THANK YOU!**

